Put Title Here



by put your name here

| Put category
here |
|----------------------|----------------------|----------------------|----------------------|----------------------|
| 100 | 100 | 100 | 100 | 100 |
| 200 | 200 | 200 | 200 | 200 |
| 300 | 300 | 300 | 300 | 300 |
| 400 | 400 | 400 | 400 | 400 |
| 500 | 500 | 500 | 500 | 500 |

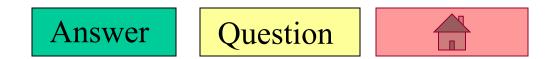
Title of your PPT Instructions

- (1) View as a slideshow.
- (2) Contestant or team of contestants chooses a category and point amount.
- (3) Leader opens and reads the answer.
- (4) Contestants formulate the question to the answer.
- (5) Leader opens the question to check if contestant is correct.
- (6) If the contestant is correct, s/he can continue until a mistake is made.
- (7) Keep track of point values high team wins!
- (5) Use the home red button (




) after each question.


- ANSWER:
- QUESTION:



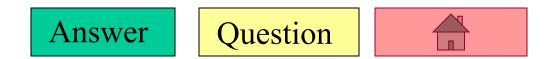
- ANSWER:
- QUESTION:




- ANSWER:
- QUESTION:



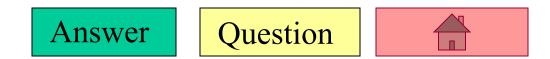
- ANSWER:
- QUESTION:




- ANSWER:
- QUESTION:




- ANSWER:
- QUESTION:



- ANSWER:
- QUESTION:



- ANSWER:
- QUESTION:



- ANSWER:
- QUESTION:

