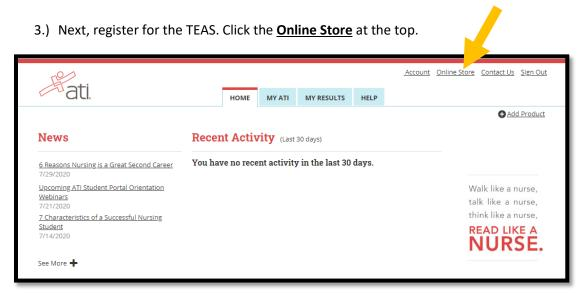


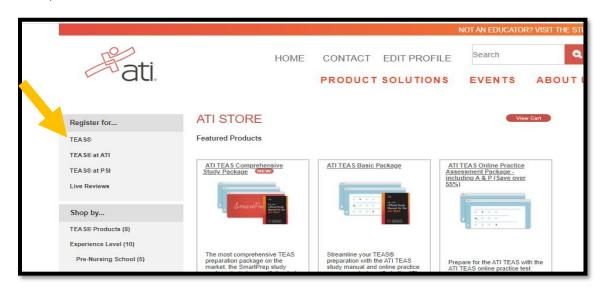
Student Instructions

Create an Account & Register for TEAS Exam

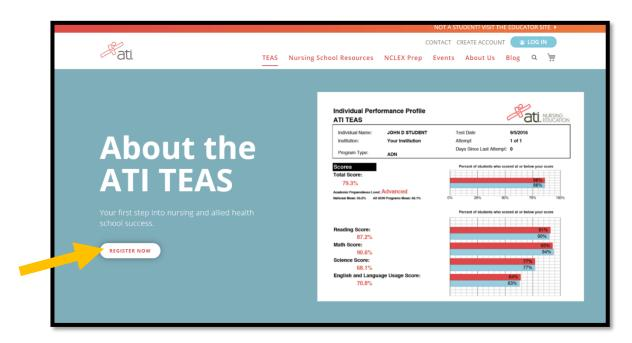
- 1.) Go to www.atitesting.com to CREATE ACCOUNT.
- 2.) Complete all of the prompts. Under Institution be sure to select **MN State U Mankato TEAS** then enter your anticipated graduation date and complete the rest of the required information.
 - If you already have an ATI account, make sure **MN State U Mankato TEAS** is selected before registering for an exam. Click your Account settings at the top, review your Institution Info and edit if needed. Save.



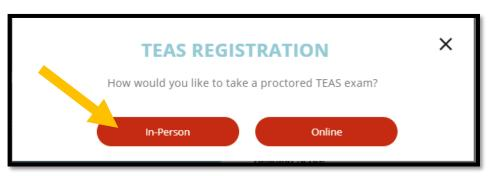
4.) Click **TEAS** on the left side.



5.) Click **REGISTER NOW**



6.) Select In-Person



- 7.) Select the appropriate filters:
 - PROGRAM TYPE: **TEAS for Nursing Students**
 - SEARCH BY: School Name
 - STATE: MN
 - SCHOOL: Minnesota State University Mankato TEAS
 - SEARCH
- 8.) Next, from your list of options, SELECT a TEAS test date.
- 9.) Review all testing information and click CONTINUE REGISTRATION to proceed.
- 10.) Review your order and PROCEED TO CHECKOUT to complete registration and purchase.
- 11.) Check your email for a confirmation and testing details.
- 12.) TEAS test date questions should be directed to: TestingCenter@mnsu.edu